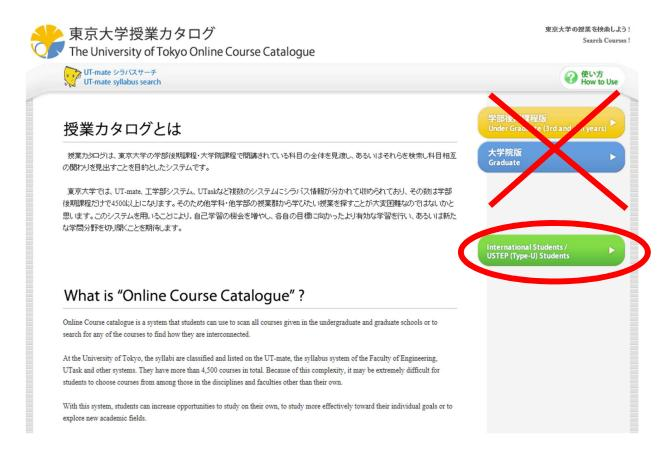
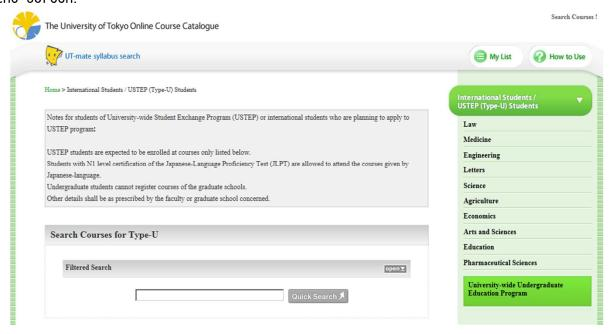
## How to Use the "Online Course Catalogue"

- 1. Visit the Online Course Catalogue (http://catalog.he.u-tokyo.ac.jp/)
- 2. Select "International Students / USTEP (Type-U) Student".

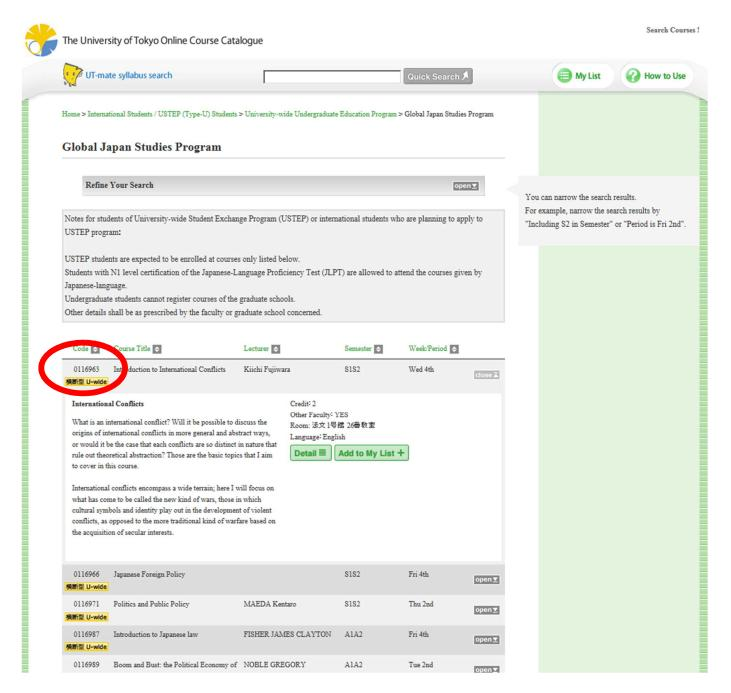


3. Search courses by using the search box or by choosing the faculty on the right side of the screen.

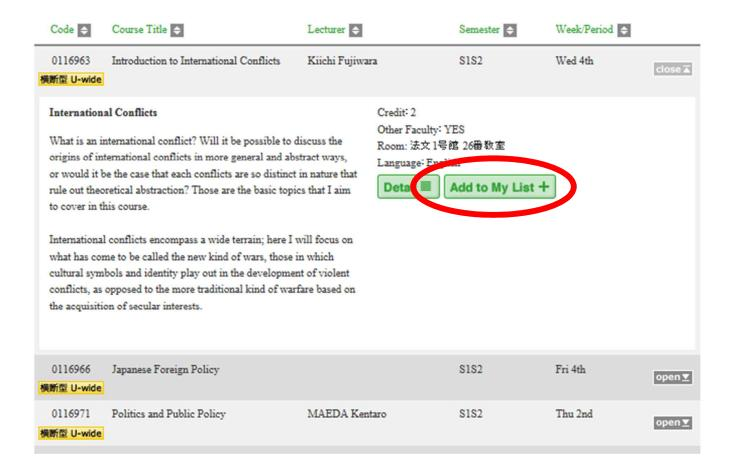


## 4. The course details will be shown.

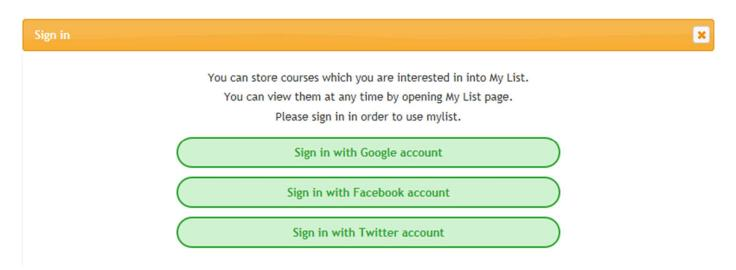
\*The course code will be required when you register courses through UTAS.



## 5. Click "Add to My List".



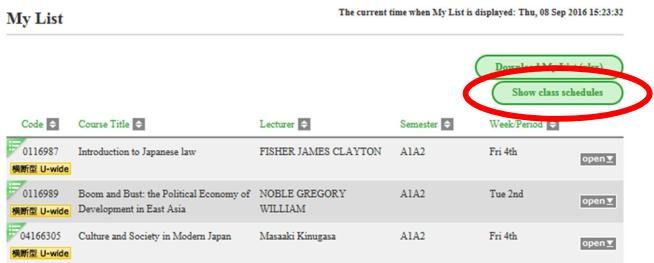
## 6. Sign in with your own account.



7. You can see the courses you added from "My List".



8. You can also check your timetable from "Show class schedule".



9. The background color will appear red if there is a conflict.

	Semester: A1					
	Mon	Tue	Wed	Thu	Fri	Sat
lst						
2nd		0116989 Boom and Bust: the Poli tical Economy of Devel opment in East Asia				
3rd						
4th					0116987 Introduction to Japanese law 04166305 Culture and Society in Modern Japan	
5th						
6th						
Intensive						